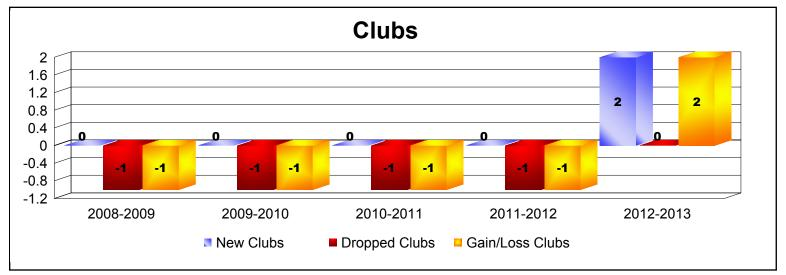
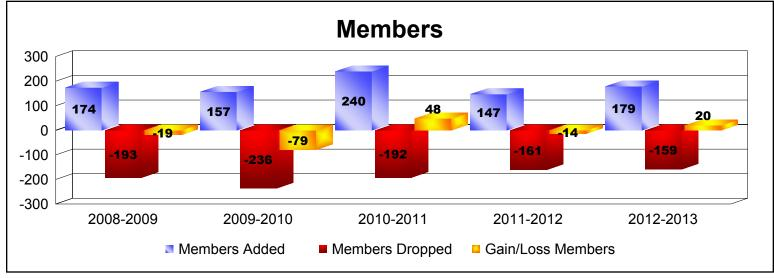
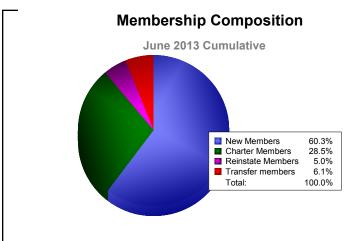
District 4 C3

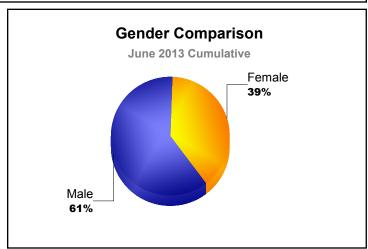
As of June 2013 Cumulative

Year	New Clubs	Dropped Clubs	Gain/ Loss Clubs	New Members	Charter Members	Reinstate Members	Transfer Members	Total Member Added	Total Members Dropped	Gain/ Loss Members
2008-2009	0	-1	-1	157	0	6	11	174	-193	-19
2009-2010	0	-1	-1	135	0	15	7	157	-236	-79
2010-2011	0	-1	-1	212	0	22	6	240	-192	48
2011-2012	0	-1	-1	131	0	7	9	147	-161	-14
2012-2013	2	0	2	108	51	9	11	179	-159	20
Average	0	-1	0	149	10	12	9	179	-188	-9









MBR0065 Page 1 of 1 9/12/2013 11:20:41AM